

Pure is made for all ages. The kids running around your house won't hurt themselves on this soft floor. The parents will love that it reduces the noise in every room. The friends won't believe how beautiful it is. Pure makes the moments you spend with the most important people in the world even more enjoyable.

BERRY ALLOC

BerryAlloc NV Rijksweg 442 8710 Wielsbeke - Belgium T +32 (0)56 67 66 11 info@berryalloc.com

berryalloc.com

f 🖸 🤊 🛗



the floor of silence













The most **ssshhhh floor** on the market

Pure has a unique soft top layer that is not only incredibly comfortable to walk on. It also absorbs the noise in every room, making it up to 50% more silent than other LVT floors.

Light & rigid floors

Thanks to their foam structure, the planks and tiles are lightweight. Our unique Rigid Composite Board technology guarantees floor stability and easy installation. It goes over almost any existing floor.

Quick & easy installation

DreamClick® locking system allows you to click the planks and tiles any way you want. So, feel free to turn them around until you find the pattern of your dreams. Thanks to our unique locking system you can install 12 m² in 30 minutes flat.



Our LVT floors are made for life.

The options are just endless.

Your floor is what you make of it. Mix and match our planks and tiles the way you want to. Create a design that's uniquely you.


Life isn't perfect, but this floor can handle it.

Our stain and scratch resistant coating provides a worry-free use and easy maintenance. Just give it a sweep now and then, and it will look as good as new.

Made in Belgium

Pure is developed and produced in Belgium. That's why we are perfectly able to control and guarantee its quality from start to finish.

Collection guide.




Pick your color.

planks.



tiles.



This is how

Instant satisfaction, thanks to the fast and

easy installation with our DreamClick®.

1. Allow the planks or tiles to adjust to the

2. Clean the floor, install the appropriate

3. **Install the floor** using minimal tools.

More detailled installation instructions can be found on our website or youtube channel:

berryalloc.com & youtube.com/berryalloc

videos and much more here:

Inspiration, tutorials, installation instruction

4. Finish your floor with **skirtings and profiles** for

It takes no more than 4 steps:

environment for 48 hours

underlayment as necessary.

an optimal result.

you do it.



It's all in the details.

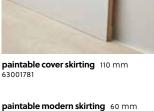
To make your Pure floor even better, there are several accessories. The Dreamtec+





matching mdf skirting 60 mm







paintable english skirting 110 mm 9370-3045



matching 3 in 1 profile END PROFILE





SILVER / BRONZE / CHAMPAIGN



reducer profile SILVER / BRONZE / CHAMPAIGN



** []

diamond backing

tiles.



1 box: 6 tiles: 2,247 m²



underlay reduces noise and flattens out little defects in your subfloor. You can choose skirtings that either match your floor or paintable ones that match the walls. And last but not least, find the right profiles for a smooth transition with other floors.





matching 3 in 1 profile REDUCER PROFILE



end profile SILVER / BRONZE / CHAMPAIGN